






PUSH BUTTON 2 FRONT WIPER BLADE




To remove the current wiper blade push the button down and slide the blade away from the arm.




Next, remove the new Ezywiper blade from its packaging.

To fit the Ezywiper blade, line the wiper blade up with the arm.



Then, firmly push the Ezywiper blade in until it locks into place.



Remove the protective sleeve from the Ezywiper blade then place the arm back on the windscreen.



Check the low spoiler side of the blade faces the bottom of your windscreen.